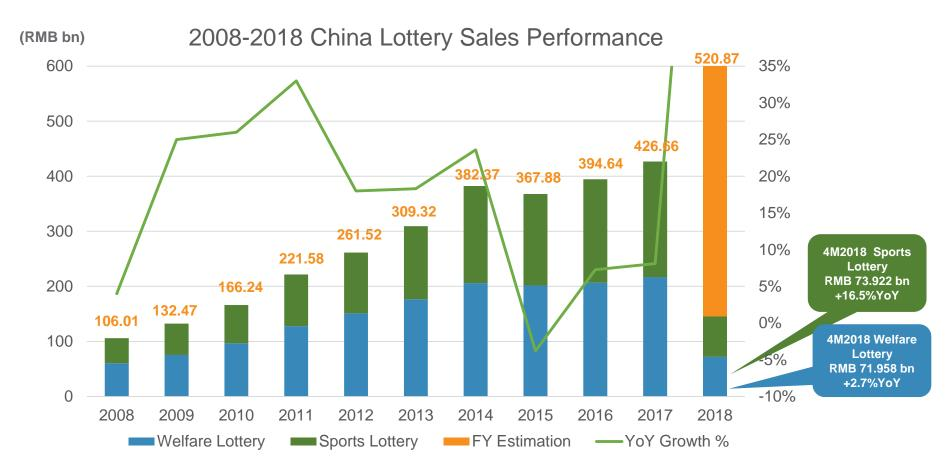


China Lottery Sales Performance

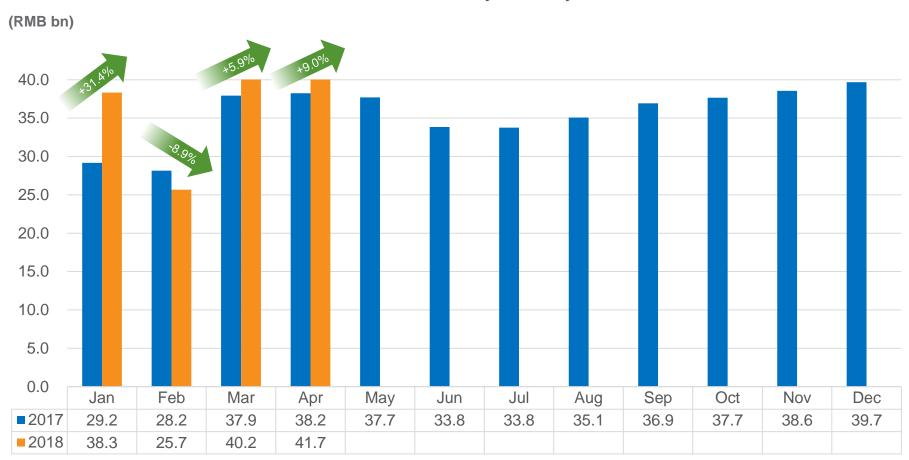
Total sales of China lottery in Jan – Apr 2018 increased by 9.3% YoY to RMB 145.880 billion.





China Lottery Sales Performance

2018 vs 2017 Monthly Lottery Sales

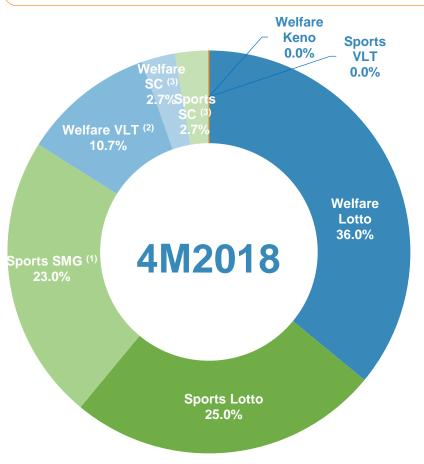


Source: Ministry of Finance



China Lottery Sales in Jan - Apr 2018

Welfare Lottery sales increased by 2.7% YoY to RMB 71.958 billion in Jan - Apr 2018, Sports Lottery sales increased by 16.5 YoY to RMB 73.922 billion in Jan - Apr 2018.



		4M2018 Sales (RMB bn)	YoY (%)	Percentage of Total Sales (%)
Welfare Lottery		71.958	+2.7%	49.3%
	Lotto	52.455	+4.4%	36.0%
	Welfare VLT	15.537	+1.4%	10.7%
•	Scratch cards	3.923	-11.4%	2.7%
٠.	Keno	0.043	-29.3%	0.0%
Sports Lottery		73.922	+16.5 %	50.7%
•	Lotto	36.529	+8.0%	25.0%
•	SMG	33.489	+31.7%	23.0 %
٠	Scratch cards	3.899	-6.5%	2.7%
	Sports VLT	0.004	-3.6%	0.0%
Total Lottery		145.880	+9.3%	100.0%

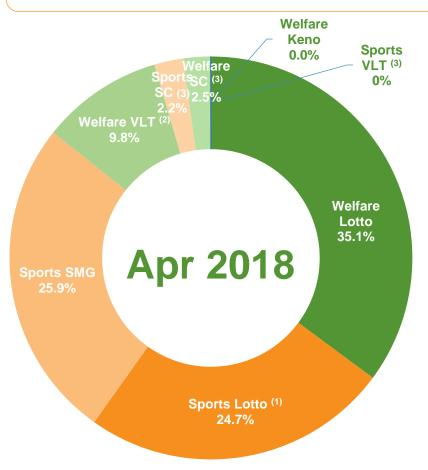
Source: Ministry of Finance

Note: (1) SMG: Single Match Games; (2) VLT: Video Lottery Terminals; (3) SC: Scratch Cards.



China Lottery Sales in Apr 2018

Welfare Lottery sales increased by 5.3% YoY to RMB 19.709 billion in Apr 2018, Sports Lottery sales increased by 12.7% YoY to RMB 21.996 billion in Apr 2018.



	Apr 201 Sales (RMB br	(%)	Percentage of Total Sales (%)
Welfare Lo	ttery 19.709	+5.3%	47.3%
Lotto	14.657	+7.8%	35.1%
Welfare	VLT 4.077	+4.4%	9.8%
Scratch cards	0.965	-19.8%	2.3%
Keno	0.011	-31.9%	0.0%
Sports Lott	ery 21.996	+12.7%	52.7%
Lotto	10.297	+5.3%	24.7%
SMG	10.785	+23.3%	25.9%
Scratch cards	0.912	-8.8%	2.2%
Sports '	VLT 0.002	119.5%	0.0%
Total Lotte	ry 41.705	+5.9%	100.0%

Source: Ministry of Finance

Note: (1) SMG: Single Match Games; (2) VLT: Video Lottery Terminals; (3) SC: Scratch Cards.