

China Lottery Sales Performance

Total sales of China lottery in Mar 2020 decreased by 69.9% YoY to RMB 10.51 billion.

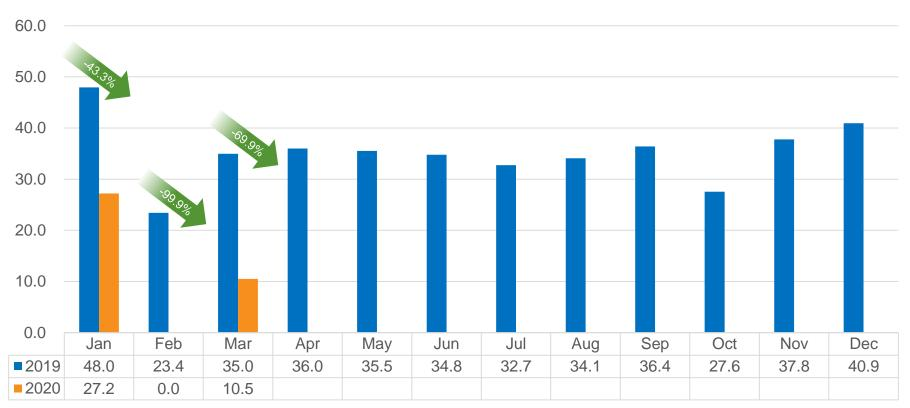




China Lottery Sales Performance

2019 vs 2018 Monthly Lottery Sales

(RMB bn)

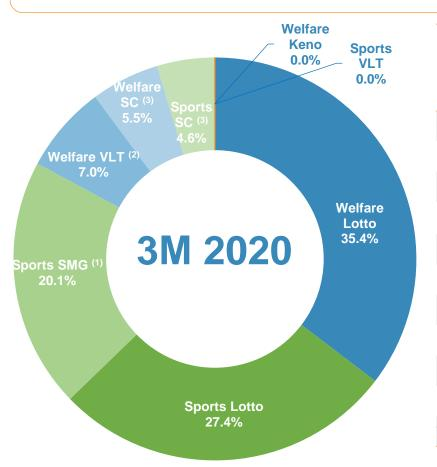


Source: Ministry of Finance



China Lottery Sales in Jan - Mar 2020

Welfare Lottery sales decreased by 63.2% YoY to RMB 18.067 billion in Jan - Mar 2020, Sports Lottery sales increased by 65.7% YoY to RMB 19.654 billion in Jan - Mar 2020.



	3M 2020 Sales (RMB bn)	YoY (%)	Percentage of Total Sales (%)
Welfare Lottery	18.067	-63.2%	47.9%
-Lotto	13.336	-60.0%	35.4%
Welfare VLT	2.650	-78.7%	7.0%
Scratch cards	2.070	-37.1%	5.5%
•Keno	0.011	-67.3%	0.0%
Sports Lottery	19.654	-65.7%	52.1%
-Lotto	10.343	-52.3%	27.4%
- SMG	7.572	-76.7%	20.1%
Scratch cards	1.738	-43.9%	4.6%
Sports VLT	0.000	-78.6%	0.0%
Total Lottery	37.720	-64.5%	100.0%

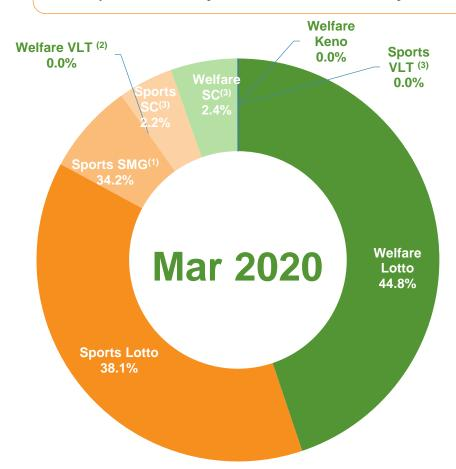
Source: Ministry of Finance

Note: (1) SMG: Single Match Games; (2) VLT: Video Lottery Terminals; (3) SC: Scratch Cards.



China Lottery Sales in Mar 2020

Welfare Lottery sales decreased by 39.3% YoY to RMB 12.890 billion in Mar 2020, Sports Lottery sales decreased by 46.4% YoY to RMB 14.320 billion in Mar 2020.



	Mar 2020 Sales (RMB bn)	YoY (%)	Percentage of Total Sales (%)
Welfare Lottery	5.177	-68.7%	49.3%
Lotto	4.712	-56.0%	44.8%
•Welfare VLT	0.000	-100.0%	0.0%
Scratch cards	0.463	-58.0%	4.4%
•Keno	0.002	-89.6%	0.0%
Sports Lottery	5.333	-71.0%	50.7%
-Lotto	3.999	-48.1%	38.1%
- SMG	0.768	-91.8%	7.3%
Scratch cards	0.566	-56.7%	5.4%
Sports VLT	0.000	-100.0%	0.0%
Total Lottery	10.509	-69.9%	100.0%

Source: Ministry of Finance

Note: (1) SMG: Single Match Games; (2) VLT: Video Lottery Terminals; (3) SC: Scratch Cards.